320414 (20)

BE (4th Semester)

Examination, April-May 2021

Branch: Civil

CIVIL ENGINEERING DRAWING

Time Allowed: Four Hours

Maximum Marks: 80

Minimum Pass Marks: 28

Note: Attempt all question. All questions carry equal

marks. Part (a) is compulsory in each question

and attempt any one part from rest two parts.

UNIT - I

Q. 1. (a) Define sanitation.

2

(b) Write short notes on:

14

(i) Aspects

(ii) Prospects

(iii) Circulation

(iv) Grouping

(v) Elegance

320414 (20)

(vi)	40000	·	
(VI)		TIV	acy
1 /			

(vii) Flexibility.

(c) Explain site selection and requirements of

Hostel building with line plan.

14

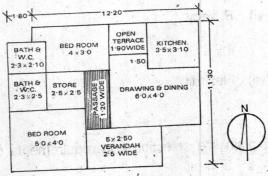
UNIT - II

Q. 2. (a) Differentiate between plan and line plan.

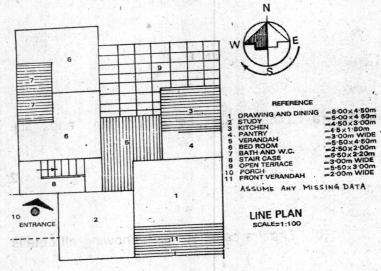
(b) Draw a complete plan showing all details for a building which line plan is given in

Fig. 1.

14



Take height of noof wom.



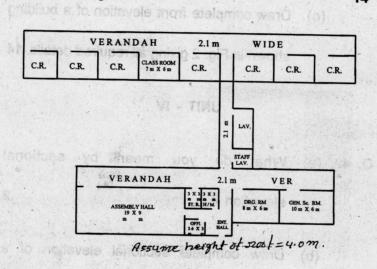
RESIDENTIAL BUILDING

FIGURE 1

(c) Draw a complete plan showing all details for a building which line plan is given in

Fig. 2

14



MIDDLE SCHOOL

Figure No.

UNIT - III

Q. 3. (a) What do you mean by front elevation of building?

- (b) Draw complete front elevation of a building showing in Fig. 1 giving all details.
- (c) Draw complete front elevation of a building shown in Fig. 2 giving all required details. 14

UNIT - IV

- Q. 4. (a) What do you mean by sectional elevation?
 - (b) Draw complete sectional elevation of a building shown in Fig. 1 showing maximum details.
 - building shown in Fig. 2 showing maximum details.

UNIT - V

- Q. 5. (a) List elements of perspective drawing any 5.
 - (b) Draw plan, elevation and side sectional elevation of panelled shutter. 14
 - (c) Draw plan, elevation and side sectional elevation of half glazed and half panelled windows.